
The Practical and Simple Guide to Learning to Play the Ukulele



The Basics Of Playing The Ukulele: A Practical And Simple Guide To Learning To Play The Ukulele

by Maurizio Di Berardino

★ ★ ★ ★ ★ 4.7 out of 5 Language : English File size : 937 KB Text-to-Speech : Enabled Screen Reader : Supported Enhanced typesetting: Enabled Word Wise : Enabled Print length : 70 pages : Enabled Lending



The ukulele is a popular and versatile instrument that is easy to learn to play, making it a great choice for beginners. It is a small and portable instrument, so it's easy to take with you wherever you go. And with its cheerful sound, the ukulele is perfect for playing a variety of musical styles, from folk to pop to rock.

In this guide, we'll cover everything you need to know to get started playing the ukulele, from choosing the right instrument to mastering basic chords and strumming patterns. So whether you're a complete beginner or you've been playing for a while and want to improve your skills, this guide has something for you.

Choosing the Right Ukulele

The first step to learning to play the ukulele is choosing the right instrument. There are many different types of ukuleles available, so it's important to find one that's the right size and shape for you.

The most common type of ukulele is the soprano ukulele, which is the smallest and most portable. Soprano ukuleles are a good choice for beginners because they're easy to hold and play. However, if you have larger hands, you may prefer a concert ukulele or a tenor ukulele, which are both larger than the soprano ukulele.

Once you've decided on the size of ukulele you want, you'll need to choose a material. Ukuleles are typically made from wood, but they can also be made from other materials, such as plastic or fiberglass. Wooden ukuleles have a warmer, more resonant sound than plastic or fiberglass ukuleles, but they are also more expensive.

If you're on a budget, a plastic or fiberglass ukulele is a good option. However, if you're serious about learning to play the ukulele, we recommend investing in a wooden ukulele.

Learning to Play Basic Chords

Once you have your ukulele, it's time to start learning to play some basic chords. Chords are the building blocks of music, and they're what you'll use to accompany yourself when you sing or play melodies.

There are many different chords that you can learn to play on the ukulele, but the most basic chords are the C, G, Am, and F chords. These four

chords can be used to play a wide variety of songs, so they're a great place to start.

To learn how to play a chord, simply follow these steps:

1. Place your fingers on the strings according to the fingering diagram. 2. Strum the strings with your pick or your thumb. 3. Listen to the sound of the chord and make sure it sounds clear and in tune.

Once you've learned how to play a few basic chords, you can start practicing putting them together to play songs. There are many resources available online and in books that can help you learn how to play popular songs on the ukulele.

Mastering Basic Strumming Patterns

In addition to learning how to play chords, you'll also need to master some basic strumming patterns. Strumming is what gives your playing rhythm and groove.

There are many different strumming patterns that you can learn, but the most basic strumming pattern is the down-up-down-up pattern. To play this pattern, simply strum down on the strings with your pick or your thumb, then up, then down, then up.

Once you've mastered the basic down-up-down-up pattern, you can start experimenting with other strumming patterns. There are many different resources available online and in books that can help you learn how to play a variety of strumming patterns on the ukulele.

Playing Songs


Once you've learned how to play some basic chords and strumming patterns, you're ready to start playing songs! There are many different ways to find songs to play on the ukulele. You can find ukulele tablature online and in books, or you can learn how to play songs by ear.

If you're new to playing the ukulele, we recommend starting with simple songs that use only a few basic chords. As you get more comfortable playing the ukulele, you can start to learn more challenging songs.

There are many different resources available online and in books that can help you learn how to play songs on the ukulele. There are also many online communities where you can connect with other ukulele players and share tips and advice.

Learning to play the ukulele is a fun and rewarding experience. With a little practice, you'll be able to play your favorite songs and impress your friends and family with your musical skills.

So what are you waiting for? Get yourself a ukulele and start playing today!



The Basics Of Playing The Ukulele: A Practical And Simple Guide To Learning To Play The Ukulele

by Maurizio Di Berardino

Lending

↑ ↑ ↑ ↑ 1 4.7 out of 5

Language : English

File size : 937 KB

Text-to-Speech : Enabled

Screen Reader : Supported

Enhanced typesetting: Enabled

Word Wise : Enabled


Print length : 70 pages

: Enabled



The Complete Guide for Startups: How to Get Investors to Say Yes

Are you a startup founder looking to raise funding from investors? If so, then you need to read this guide. We'll cover everything you need to know...



Your 30 Day Plan To Lose Weight, Boost Brain Health And Reverse Disease

Are you tired of feeling tired, overweight, and unhealthy? Do you wish there was a way to lose weight, boost your brain health, and reverse disease without having to...